





	4	INTRODUCTION
	7	JCP.101 CENTERPOST ALU 7.5 ft. Square / 2.3m x 2.3m 9 ft. Hexagon / Ø 2.8m
	13	JCP. 201 CENTERPOST ALU 15 ft. Octagon / Ø 4.5m
	19	JCP.301 SIDEPOST ALU 10 ft. Square / 3.0m x 3.0m 11.5 ft. Octagon / Ø 3.5m
	25	JCP.401 SIDEPOST ALU 10 ft. x 14 ft. Rectangle / 3.0m x 4.3m 13 ft. Octagon / Ø 4.0m
	31	JCP.501 QUAD SIDEPOST ALU (4) 10 ft. Square / (4) 3.0m x 3.0m
	36	FINISHES & FABRICS
	37	BASE & MOUNT OPTIONS
000	38	ACCESSORIES

INTRODUCTION

True elegance is redefined in each umbrella with sleek lines and a slim stature. Designed and executed flawlessly down to the finest details, these shade statements incorporate an equally robust construction built for demanding applications. An array of color and finish options allows for effortlessly matching to other outdoor furnishings and elements. With shades that are uniquely taut and boast an impeccable finish, the umbrellas provide superior functionality and an ease of opening with a simple twist of the hand. Made to last for years to come, these innovative umbrellas do not just protect against the sun; but also embody beauty and elegance that serves as the finishing touch for any outdoor setting.

That is Jardinico® Caractère.





FEATURES:

- Extra sturdy, aluminum frame with a thickness of up to 3.0mm.
- 360° rotation (most styles).
- Seamless transition from post to base.
- Simple, minimalist, powder coated, hot galvanized steel base with all weather wheels that rotate.
- Locking wheels on base.
- Self-locking canopy fasteners.
- Protective cover included.

Shade as a style statement.



For accessories, see page 38.







SHOWN: JCP101-28H (CC - Charcoal) in 10022 Natté Grey Chiné

JCP.101 CENTERPOST ALU



FEATURES:

- Aluminum
- Magnodraulic Push-Up Lift System
 Self-Locking Canopy Fasteners
 Single Wind Vent

- · Protective Cover

ITEM NO.:

JCP101-23SQ JCP101-28H

SIZE:

7.5 ft x 7.5 ft (2.3m x 2.3m) 9 ft (2.8m)

CANOPY SHAPE:

Square Hexagon

















SHOWN: JCP201-45 (MW - Matte White) in 10020 Natté White

JCP.201 CENTERPOST ALU



FEATURES:

- Aluminum
- Telescopic Crank Lift System
- Self-Locking Canopy FastenersSingle Wind Vent
- Internal Mast Stem Cover
- · Protective Cover

ITEM NO.: JCP201-45 SIZE: 15 ft (4.5m) CANOPY SHAPE: Octagon

















SHOWN: JCP301-30SQ (TK - Teak) in 10020 Natté White

JCP.301 SIDEPOST ALU



Front to Back, Left to Right

FEATURES:

- Aluminum
- 360° Rotation
- Crank Lift System
- Infinite Tilt (front to back, left to right)
- Self-Locking Canopy Fasteners
- · Single Wind Vent
- · Internal Mast Stem Cover
- · Protective Cover

ITEM NO.:

JCP301-30SQ JCP301-35

SIZE:

10 ft x 10 ft (3.0m x 3.0m) 11.5 ft (3.5m)

CANOPY SHAPE:

Square Octagon













JCP.401





SHOWN: JCP401-343RT (MW - Matte White) in 40434 Cast Slate

JCP.401 SIDEPOST ALU



Front to Back

FEATURES:

- Aluminum
- 360° Rotation
- Crank Lift System
- Infinite Tilt (front to back)
- Self-Locking Canopy Fasteners
- · Single Wind Vent
- · Internal Mast Stem Cover
- · Protective Cover

ITEM NO.:

JCP401-343RT JCP401-40

SIZE:

10 ft x 14 ft (3.0m x 4.3m) 13 ft (4.0m)

CANOPY SHAPE:

Rectangle Octagon

















SHOWN: JCP501 (TK - Alu Teak) in 5404 Natural

JCP.501 QUAD SIDEPOST ALU



FEATURES:

- Aluminum
- Up to 430.5 sq. ft. of Coverage
- Crank Lift System
- Infinite Tilt (front to back)
- Each Canopy Opens and Tilts IndividuallySelf-Locking Canopy Fasteners
- Single Wind Vent
- Internal Mast Stem Cover
- · Protective Cover

ITEM NO.:

JCP501 JCP501-P3 JCP501-P2

DESCRIPTION:

Frame & (4) Canopies Frame & (3) Canopies Frame & (2) Canopies

CANOPY SHAPE:


Square 10 ft. per canopy





Gutters connect JCP.501 canopies together to span big surfaces and canalize rain-water.

Optional (one-piece) Gutters available.







FINISHES & FABRICS

Finishes



SS Silver Anodized



CC Charcoal



MW Matte White (Special Order)



TK Alu Teak Not available on JCP201 (Special Order, 5% Upcharge)


Fabrics



10020 Natté White



10022 Natté Grey Chiné



10059 Natté Dark Taupe



10065 Natté Carbon Beige



5403 Jockey Red



5404 Natural



5408 Black



5416 Aruba



5417 Tuscan



5439 Navy



5476 Heather Beige



40428 Cast Ash



40434 Cast Slate



Ginkgo

NOTE: Fabric and finishes shown are not to scale. Colors may vary slightly from the actual fabric and finish; please refer to the actual fabric swatch and frame sample to view true color and detail.

BASE & MOUNT OPTIONS

Compatible Base with Locking Wheels

Base finish matches frame finish except for TK (Alu Teak) which uses the CC (Charcoal) finish.





Locking all weather wheels rotate 360°.

FEATURES:

- · Powder Coated
- · Hot Galvanized Steel Base
- · Locking Wheels

ITEM NO.:

JCB101 JCB301 JCB401

DESCRIPTION:

100 lbs. Freestanding Base365 lbs. Freestanding Base540 lbs. Freestanding Base

SIZE:

19.68" x 19.68" x 3.14" 39.37" x 39.37" x 6.29" 39.37" x 39.37" x 7.08"

COMPATIBLE STYLE:

JCP.101 JCP.201/JCP.301 JCP.401

Compatible Mount Kits

Mount Kit options for concrete and in-ground mounting.

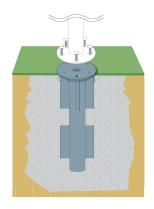
COMPATIBLE STYLE: JCP.201/JCP.301

ITEM NO.:	SIZE:	MOUNT KIT:
JCB-MKC21*	8.46" diameter, .63" thickness	Concrete
JCB-MKG16	6.3" diameter, .47" thickness, 19.53" depth	In-Ground

JCB-MKC21



JCB-MKG16



Includes:

In-ground fitting

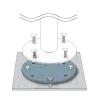
Includes: Adapter plate & expansion bolts

*Adapter plate finish options: 5T, CC

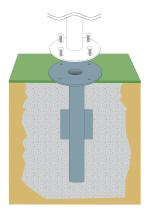
COMPATIBLE STYLE: JCP.401/JCP.501

SERIES:	ITEM NO.:	DESCRIPTION:	MOUNT KIT:
JCP.401	JCB-MKC25*	9.84" diameter, .63" thickness	Concrete
JCP.501	JCB-MKC501*	9.84" diameter, .63" thickness	Concrete
JCP.401 JCP.501	JCB-MKG25	9.84" diameter, .63" thickness, 19.69" depth	In-Ground

JCB-MKC25/JCB-MKC501







Includes: Adapter plate & expansion bolts

*Adapter plate finish options: 5T, CC

Includes: In-ground fitting

ACCESSORIES

MOROCCAN LANTERN



ITEM NO.:

JCA-MOR-SM JCA-MOR-MD JCA-MOR-LG

DESCRIPTION:

Moroccan Lantern Moroccan Lantern Moroccan Lantern

SIZE:

Small Medium Large

ANTIBES WINE TUB



ITEM NO.:

JCA-ANT-WTB

DESCRIPTION: Antibes Wine Tub

ANTIBES WINE COOLER



ITEM NO.: JCA-ANT-WCO


DESCRIPTION: Antibes Wine Cooler













13401 Brooks Drive, Baldwin Park, CA 91706 | 626-338-8810 | 626-338-8816 fax www.jardinicousa.com | info@jardinicousa.com